

An Roinn Iompair Department of Transport



Bonneagar lompair Éireann Transport Infrastructure Ireland

Development of a Low Energy Bound Material

Kevin West, BEng – Monaghan County Council Alan Kavanagh, CEng MIEI - Colas Ireland Group

Introduction

- ▶ Initial Trial 2020
- Working Group
- ▶ 2022 Trial
- Environmental Benefits
- Video
- Next Steps

Initial Trial 2020

- Existing Stock of LEBM/RAP Accumulated 5000 -10000t
- ▶ EPA Article 27 Process (New Guidance 2022)
- Successfully repurposed 3000t of RAP Asphalt Millings on 4km of local Roads
 - Produced Cold-mix Asphalt using 100% RAP
- Peer Review Recommendations
 - Cement inclusion to help with early life strength
 - Site selection & pavement design
 - Establish a Working Group to help direct and monitor future Trials



Working Group - Collaboration



An Roinn Iompair Department of Transport











Working Group Focus

Develop an alternative "low carbon" pavement material for use on Ireland's road network

Propose the most efficient production method for use of the RAP feedstock

Mixture design and pavement design to optimise material use and maximise performance

Continuous assessment to determine performance and lifecycle costs

To propose a new mix specification for TII Series 900

The 2022 Trial

Site Selection

Pavement & Mix Design

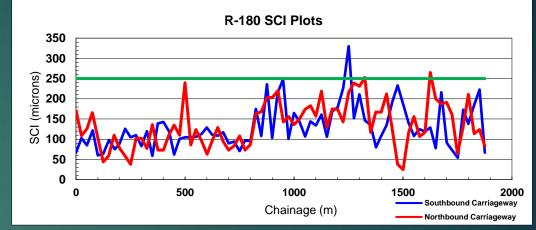
RAP Processing

Site works – Transportation & Installation

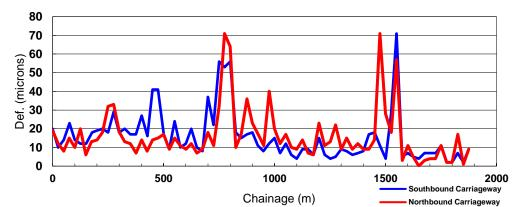
Performance Testing & Monitoring

2022 Trial Site Selection

- Proposal to carry out the trial on a regional or Local Primary road using the following criteria:
 - PSCI rating of between 1-4
 - High AADT level (National Secondary)
 - Has the appropriate structural characteristics
- ▶ Non Destructive Testing of 3 sites:
 - GPR Ground Penetrating Radar testing
 - Falling Weight Deflectometer (FWD) testing
- Visual assessment:
 - Deformation in wheel paths
 - Fatigue cracking in wheel paths
 - Pavement failures in wheel paths
 - Surface ravelling



	Outer Deflection (D7)	SCI (D1-D2)		
<15	Stiff subgrade	<150	Good Load Spreading Ability	
15-30	Stiff to moderate subgrade	150-250	Good to poor load spreading ability	
31-45	Moderate to weak subgrade	251-400	Poor to bad load spreading ability	
>45	Weak subgrade	>400	Bad load spreading ability	



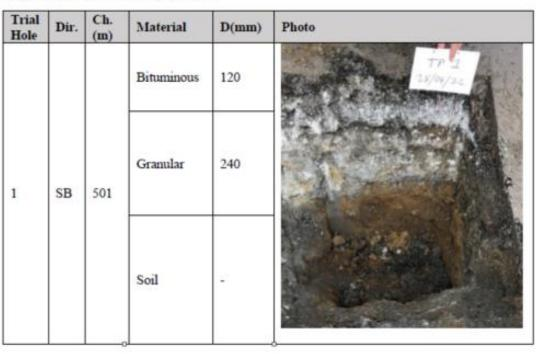
R-180 D7 Deflection Plots

2022 Trial Site Selection

- The R-180 regional road in Monaghan was selected as the most suitable road to carry out the trial.
 - ▶ PSCI Rating 1-4
 - ► AADT 1941
 - ▶ 12.2 % HGV's
- Destructive testing was carried out to develop an appropriate pavement design:
 - Core samples of the existing pavement
 - Trial holes (c. 1m depth) at various locations identified from nondestructive test analysis
 - Trial Pits Samples were taken of the granular layers in each trial pit and tested:
 - Gradation
 - Atterberg limits
 - Moisture Content
 - Optimum Moisture Content



Table 1: Trial Pit 1 Pavement Profile





Processing of the RAP Stockpile

Screening & Feedstock Management

- Screening of existing RAP stockpile \rightarrow 0/32 mm grading
- NB. Best practice = Segregate RAP stockpiles, e.g. HRA, binder course layers, etc





Before

After

Laboratory Mix Design Process

- Samples from RAP stockpile were provided to Colas Contracting Ltd.
 - Lab tests conducted include:
 - 1) Moisture content of the RAP
 - 2) RAP binder content and analysis of recovered binder
 - 3) Grading of RAP aggregate
- Mix recipe:
 - ► % RAP
 - ► % corrective aggregate (if any)
 - ▶ % water (if any)
 - ▶ % emulsion to be added and % oil in the emulsion
- Mix performance tests:
 - 1. % Air Voids content
 - 2. ISTM Stiffness Modulus
 - 3. Resistance to Rutting
 - 4. Resistance to Water Sensitivity



Table 2 - Grading requirements of target composition

Table 3 – Mix performance test results

Mix characteristic Test Method		Laboratory Curing Regime	Results	Specification	
Maximum dry density EN 12697-5 Procedure A		N/A	2373 kg/m ³ N/A		
Percentage of air voids Percentage of air voids Percen		N/A	6.2%	V _{max 13,0}	
Stiffness Modulus	EN 12697-26, IT-CY at 20 °C, 124 ms	Conditioning for 14 days at 35 °C and 20 % R.H. The conditioning at test temperature over nigh, before testing.	2769 MPa	ITSM 2000	
Resistance to Water Sensitivity EN 12697-12, Method		Conditioning all specimens for 7 days at 18 °C and 40 to 70 % R.H. Then conditioning "Dry" subset at 18 °C and 40 to 70 R.H. for further 7 days, while conditioning "Wet" subset in water at 18 °C for 7 days.	80	<i>i/C</i> _{min 70}	
Resistance to Permanent Deformation	EN 12697-22, Procedure B at 45 °C, small device	Conditioning for 14 days at 35 °C and 20 % R.H. The conditioning at test temperature over nigh, before testing.	4.2%	PRD _{AIR max} 10,0	

Pavement Design - IAPDM

IAPDM = Irish Analytic Pavement Design Method

- For overlay or inlay pavement designs, the input factors include:
 - 1) Existing pavement structure (trial holes/trenches)
 - 2) Stiffness modulus of the existing layers and foundation (FWD analysis)
 - ISTM Stiffness Modulus of the proposed new pavement layers
 - 4) Design life of 20 years = 2.3 msa Design Traffic

Proposed Pavement Options:

A. 150 mm of LEBM cold-mix

versus

B. 125 mm of AC 20 dense bin hot-mix



Draft 2 | 11 July 2022

Southbound		Overlay Thicknes	ss (mm)	
From km To km		LEBM L2	AC20 70/100	
0	500	50	50	
500	800	80	70	
800	1475	145	125	
1475	1900	145	125	

Table 15: Overlay design thickness per homogeneous section - Northbound

Northbound		Overlay Thickness (mm)		
From km To km		LEBM L2	AC20 70/100	
0	500	50	50	
500	800	80	70	
800	1475	150	125	
1475	1900	110	90	

Cold-Mix Asphalt Production Process



QC & Performance Testing & Monitoring

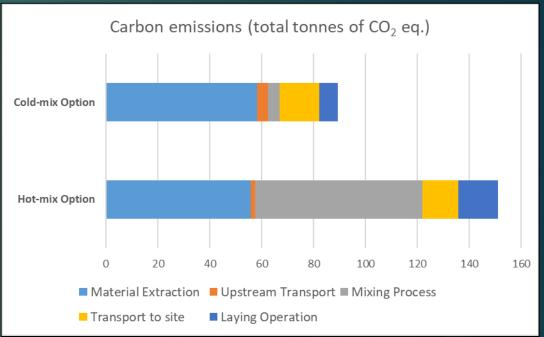
During the works operation, QC testing included:

- 1. Moisture content, grading and binder content of the RAP stockpile
- 2. Moisture content, grading and binder content of the mixed material
- Void Content & In-situ Density Sand Replacement Test



Environmental Benefits

- Used a carbon calculating software tool to compare the carbon footprint of the two proposed pavement solutions:
 - A. 150 mm of LEBM cold-mix
 - versus
 - B. 125 mm of AC 20 dense bin hot-mix
- Analysis includes factors such as:
 - Carbon footprint of the raw materials used
 - Energy used in the mixing process
 - Transport distances of both raw materials and the asphalt mix
- Carbon savings = 61.8 tonnes or 40.8 %
 - Equates to 44 tonnes per km or 8.8 kg/m²



	http://international.seve-tp.com						
	Pavement Solution	Material Extraction	Upstream Transport	Mixing Process	Transport to site	Laying Operation	Total
	Hot-mix Option	55.9	1.5	64.6	13.8	15.4	151.2
	Cold-mix Option	58.3	4.2	4.5	15.1	7.3	89.4

Site Trial – Transport & Installation

- Laid 150 mm of LEBM/RAP cold-mix in 2 layers @ 75 mm depth
- Laid using conventional paving methods
- Compacted two stage process
 - 1. Larger steel drum roller for deep compaction
 - 2. PTR to squeeze out moisture and help curing
- Material was left to cure for 5 days lightly trafficked the following day
- Double surfaced dressed directly on to LEBM/RAP cold-mix
- Key Learning: General laying methods operatives training





Site Trial – Transport & Installation

Post Construction Performance Testing

The following schedule of testing is ongoing:

- 1. Post Construction FWD and visual assessment:
 - ► Weekly for 1st Month
- 2. Post construction FWD and visual assessment
 - ▶ at 3, 6 & 12 months
- 3. Post construction profilometer same:
 - ▶ at 3, 6 & 12 months
- 4. Post construction coring:
 - soon as practicable at 3, 6 & 12 months.
- 5. Medium to long term monitoring to be decided following review of test results after 1 year.





Video

Next Steps

TII Standard Series 900 - 2023

Potential Usage – Appropriate roads throughout National, Regional and Local Road Network (Greenways)

> Continue to monitor scheme to determine Material/Pavement performance.

Determine Lifecycle costs and compare with conventional methods

LA's to take lead in processing of materials & continue to develop alternatives product methods

Programme for Government: 51% Reduction in CO₂ by 2030

EPA New requirements – Article 27, 28 End of waste status ?

Thank you!

kwest@monaghancoco.ie

alan.kavanagh@colas.ie